

CHAMPION/DATA/ISSUE 1

Hi and welcome to the first H&A edition of the Fantasy Freako's rave for 2011. In what was an action packed opening round, the new substitute and concussion rules caused us plenty of debate, with both Foley and Selwood returning dismal scores as a result. It's no point complaining though, both rules are here to stay.

If you happened to lose your opening fixture there is no need to panic, especially by pulling the trigger with an early trade. Unless you have a long-term injury, you should avoid trading completely this week. Enjoy the read and good luck to all coaches for Round 2.

RUCKMEN ARE THE BIG WINNERS

Very few teams will take two conventional ruckman into games this season, which makes nailing your ruckman crucial. Only Carlton, Richmond and Essendon took two genuine ruckman into Round 1, with the Swans naming Mark Seaby as the substitute. The Bombers look to be the big winners from the new substitute rule, as they have the services of Hille and Ryder – two players that are as capable in attack as they are in the ruck.

Ruckman will be the main beneficiaries of the change this year, as they are likely to spend more time on the ground than ever before. If we look at the minutes played from the leading ruckman of last year that played in the opening round, only one of them recorded less time on the ground, this being Aaron Sandilands. Ben McEvoy had the biggest increase in game time, playing 87% of the game against the Cats – up from his 2010 average of 60% per match.

Below are the top 15 ruckman from last season (that played in Round 1) and their differential in game time.

		TOP 15 RI	JCKMEN			
Player	Club	Position	Price	2010 TOG%	2011 TOG%	Diff. %
Ben McEvoy	STK	Ruck	\$243,700	60%	87%	27%
Matthew Leuenberger	BL	Ruck	\$321,300	71%	86%	15%
Brent Renouf	HAW	Ruck	\$267,200	68%	81%	13%
Dean Cox	WCE	Ruck	\$351,800	72%	84%	12%
David Hille	ESS	Ruck	\$346,200	77%	88%	11%
Angus Graham	RICH	Ruck	\$279,900	72%	83%	11%
Mitch Clark	BL	Ruck	\$313,400	77%	87%	10%
Ben Hudson	WB	Ruck	\$295,600	72%	81%	9%
Shane Mumford	SYD	Ruck	\$332,000	66%	75%	9%
Patrick Ryder	ESS	Ruck	\$356,100	86%	93%	7%
Dean Brogan	PA	Ruck	\$313,300	80%	86%	6%
Kepler Bradley	FRE	Def/Ruck	\$326,300	79%	83%	4%
Mark Jamar	MEL	Ruck	\$303,300	79%	83%	4%
Darren Jolly	COLL	Ruck	\$331,100	78%	80%	2%
Aaron Sandilands	FRE	Ruck	\$406,500	88%	85%	-3%

ROOKIE UPGRADES SHOW THEIR WORTH ///

Like in previous seasons, the rookie upgrades have been a huge success early on. Last round there were six players that debuted in Round 1, with the Blues Ed Curnow the pick of the bunch, scoring an impressive 107 points. He racked up 10 of his 24 disposals in the final quarter and also applied seven tackles for the match.

Nick Lower was next best with 98 points and Cameron Pedersen also looked lively with 97 against the Eagles.

The Bulldogs Ed Barlow has been included in the below list despite not playing, but he was named as an emergency, suggesting that he isn't that far off.

Player	Club		Price	TOG%	Pts Per Min	Ave.
Edward Curnow	CAR	Mid	\$96,400	78%	1.14	107
Nick Lower	PA	Def	\$92,500	90%	0.84	98
Cameron Pedersen	NM	Def	\$98,400	87%	0.88	97
Jarrad Irons	PA	Mid	\$80,400	82%	0.67	71
Stewart Crameri	ESS	Mid	\$166,700	82%	0.68	67
Ashton Hams	WCE	Def	\$254,100	85%	0.53	57
Ed Barlow	WB	Mid	\$152,800	0%	0.00	0

twitter

antasyFreako



ADELAIDE CROWS

////



RORY SLOANE

If you selected Sloane as your unique pick in the midfield, your punt has sadly backfired. The Adelaide youngster will this week have two operations, one for a fractured jaw and another for a broken thumb. He could be sidelined for up to six weeks so he must be traded out ASAP.



SHAUN McKERNAN

McKernan was very impressive last week against the Hawks, sharing his time between the forward line and the ruck. He finished with 15 disposals, eight marks and one goal and looks set for a breakout year.

Adelaide AFL Dream Team Points

Player	Position	Price	Games	TOG%	Pts Per Min	Ave.	1
Scott Stevens	Def/Fwd	\$300,400	1	99%	1.02	125	125
Brent Reilly	Mid	\$332,000	1	78%	1.11	108	108
Phil Davis	Def	\$211,000	1	86%	0.91	97	97
Richard Tambling	Mid	\$237,300	1	84%	0.88	92	92
Bernie Vince	Mid	\$356,600	1	75%	0.99	92	92
Nathan van Berlo	Mid	\$336,800	1	87%	0.82	89	89
Patrick Dangerfield	Fwd/Mid	\$276,900	1	84%	0.86	89	89
Shaun McKernan	Def/Fwd	\$97,600	1	81%	0.83	83	83
Ben Rutten	Def	\$257,500	1	100%	0.65	80	80
Rory Sloane	Mid	\$263,100	1	87%	0.73	79	79
Scott Thompson	Mid	\$398,300	1	91%	0.69	78	78
Ivan Maric	Ruck	\$240,300	1	70%	0.89	77	77
Chris Knights	Fwd	\$221,900	1	90%	0.68	76	76
Richard Douglas	Mid	\$366,200	1	88%	0.65	71	71
Andy Otten	Def	\$142,400	1	83%	0.62	64	64
Taylor Walker	Fwd	\$259,100	1	95%	0.53	63	63
Michael Doughty	Def/Mid	\$310,300	1	94%	0.54	63	63
Ricky Henderson	Fwd/Def	\$271,000	1	81%	0.57	57	57
Brodie Smith	Def	\$108,500	1	79%	0.51	50	50
Graham Johncock	Def	\$359,100	1	91%	0.32	36	36
David Mackay	Mid	\$267,600	1	77%	0.32	31	31
Jason Porplyzia	Fwd	\$284,100	1	4%	3.20	16	16



FantasyFreakc





@FantasyFreako - Just a reminder that Adelaide has the bye this week. Make sure you move all your Crows to the bench.



BRISBANE LIONS



JONATHAN BROWN

Over 22,000 teams will this week be trading out Brown after he suffered a sickening blow against Fremantle, an injury which will keep him sidelined for up to 10 weeks. A straight swap for O'Keefe or Rioli would be your best bet.



I was very surprised not to see Polec debut last week against the Dockers. He didn't play in the last two NAB Challenge matches, which perhaps suggests that he wasn't in the mix for the season opener. If you have picked him don't be too alarmed, as he could very well line up this week considering the Lions run of injuries.

Brisbane Lions AFL Dream Team Points ////

Player	Position	Price	Games	TOG%	Pts Per Min	Ave.	1
Jack Redden	Mid	\$329,600	1	95%	0.91	112	112
Pearce Hanley	Def	\$260,200	1	89%	0.95	110	110
Simon Black	Mid	\$381,100	1	80%	0.97	101	101
Daniel Rich	Mid	\$312,800	1	79%	0.92	95	95
Tom Rockliff	Mid	\$362,200	1	91%	0.80	94	94
James Polkinghorne	Fwd	\$232,300	1	83%	0.83	90	90
Daniel Merrett	Def	\$204,000	1	100%	0.60	78	78
Matthew Leuenberger	Ruck	\$321,300	1	86%	0.69	77	77
Rohan Bewick	Mid	\$97,600	1	87%	0.60	68	68
Cheynee Stiller	Mid	\$301,300	1	82%	0.63	67	67
Ryan Lester	Def	\$92,500	1	92%	0.55	65	65
Claye Beams	Mid	\$92,500	1	48%	1.00	62	62
Jesse O'Brien	Def/Fwd	\$145,300	1	93%	0.48	58	58
Jonathan Brown	Fwd	\$361,000	1	64%	0.66	55	55
Jed Adcock	Def	\$262,500	1	91%	0.45	53	53
Ashley McGrath	Def	\$285,600	1	94%	0.41	50	50
Brent Staker	Fwd/Mid	\$305,400	1	68%	0.57	50	50
Mitchell Clark	Ruck	\$313,400	1	87%	0.42	48	48
Joel Patfull	Def	\$208,200	1	98%	0.31	40	40
Andrew Raines	Def	\$255,800	1	75%	0.40	39	39
Todd Banfield	Fwd	\$241,400	1	85%	0.32	35	35
Amon Buchanan	Fwd	\$241,500	1	39%	0.69	35	35

twitter

FantasyFreako

 \mathcal{Q}



@FantasyFreako - I like to look of Jack Redden. He scored a team-high 112 points last week courtesy of his 20 disposals and 13 tackles. He's a star in the making.



CARLTON



EDWARD CURNOW

Curnow looked right at home in the star-studded Blues midfield last week on debut, finishing with 24 disposals, seven tackles and 107 points – ranked sixth for the match. If he has another blinder next week, he'll be too hard to pass up.



After an indifferent pre-season, Gibbs turned it on against the Tigers last week with 147 points. We should see his scores boom this year with a return to the midfield, so if he's not currently in your side, make sure you find a way to bring him in before his price rises.

Carlton AFL Dream Team Points ////

Player	Position	Price	Games	TOG%	Pts Per Min	Ave.	1
Bryce Gibbs	Def/Mid	\$400,400	1	77%	1.58	147	147
Kade Simpson	Mid	\$420,700	1	88%	1.22	131	131
Marc Murphy	Mid	\$414,300	1	83%	1.26	127	127
Mitch Robinson	Mid	\$287,600	1	82%	1.19	118	118
Andrew Carrazzo	Def/Mid	\$339,000	1	83%	1.10	110	110
Edward Curnow	Mid	\$96,400	1	78%	1.14	107	107
Robert Warnock	Ruck	\$240,900	1	88%	0.95	102	102
Chris Judd	Mid	\$426,600	1	81%	0.99	97	97
Eddie Betts	Fwd	\$308,200	1	92%	0.83	92	92
Jordan Russell	Def	\$333,700	1	86%	0.76	79	79
Heath Scotland	Def/Mid	\$386,400	1	85%	0.77	79	79
Andrew Walker	Mid	\$322,800	1	87%	0.72	76	76
Jeremy Laidler	Def	\$177,300	1	86%	0.65	68	68
Jeff Garlett	Fwd	\$293,700	1	91%	0.52	57	57
Nicholas Duigan	Def	\$92,500	1	89%	0.47	51	51
Shaun Hampson	Ruck	\$209,700	1	90%	0.46	50	50
Bret Thornton	Def	\$283,800	1	100%	0.40	49	49
Dennis Armfield	Def	\$228,200	1	75%	0.47	43	43
Kane Lucas	Mid	\$226,800	1	47%	0.68	39	39
Simon White	Def	\$247,300	1	94%	0.28	32	32
Chris Yarran	Fwd	\$249,700	1	93%	0.19	21	21
Jarrad Waite	Fwd	\$359,900	1	35%	0.33	14	14

twitter

FantasyFreako





@FantasyFreako - Kade Simpson continues to slip under the radar. Only 3,807 coaches have him in their team. This guy is a DT jet!



COLLINGWOOD



SIMON BUCKLEY

Buckley was rewarded for a strong pre-season with a round one berth, but his stay might be short lived. With Maxwell and Davis expected to return possibly as soon as this week, he may be the first player make to way.



ALAN DIDAK

As I forecast a few weeks ago, I don't expect Didak to be at his best until about Round 4. He had very little impact in last week's clash with the Power, finishing with 15 disposals, one goal and 67 points. He looms as a decent trade up target early season.

Collingwood AFL Dream Team Points Player Position Price Games TOG% Pts Per Min Ave. 1 Dane Swan Mid \$511,200 1 87% 1.22 137 137 Scott Pendlebury Mid \$442,300 1 83% 121 121 1.13 Mid 1 93% 0.99 119 Ben Johnson \$316,500 119 Chris Dawes Fwd \$280,600 1 90% 1.03 119 119 Luke Ball Mid \$384,500 79% 1.08 110 1 110 Jarryd Blair Mid \$295,900 1 82% 0.96 102 102 Dayne Beams Mid \$361,500 1 84% 0.94 101 101 77% Andrew Krakouer Fwd/Mid \$139,500 0.97 96 96 1 Dale Thomas Mid \$395,600 1 89% 0.74 85 85 Travis Cloke 1 90% 84 Fwd \$354,000 0.72 84 Heath Shaw Def \$334,200 1 92% 0.63 75 75 80% 0.69 Darren Jolly Ruck \$331,100 1 71 71 Leigh Brown Def/Fwd \$274,100 1 76% 0.69 68 68 Sharrod Wellingham Mid \$339,100 1 75% 0.70 68 68 Heritier O'Brien Def \$260,300 1 95% 0.54 67 67 Alan Didak Fwd/Mid \$411,100 82% 0.63 67 1 67 Alan Toovey Def \$233,700 1 89% 0.52 60 60 Simon Buckley Def/Mid 95% 0.44 54 \$97,600 1 54 Chris Tarrant Def \$185,300 1 98% 0.39 50 50 Steele Sidebottom Mid \$332.200 69% 0.52 46 46 1 Ben Reid Def \$237,200 1 96% 0.35 43 43 12% 26 26 Brent Macaffer Fwd \$314,600 1 1.73

twitterУ

FantasyFreako

@FantasyFreako - Don't expect a good game from Travis Cloke this week. He's averaged a dismal 49 points from his past five games against the Kangaroos.

Ω



ESSENDON

BRENT STANTON

It was your typical Stanton game last week. He had no opponent and racked up plenty of disposals and marks, finishing with 30 and 12 respectively. He finished with an impressive 138 points and scored the third-most points per minute of any player for the round.



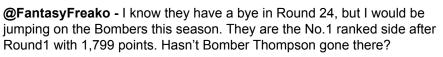
DYSON HEPPELL

Heppell has this week been named the first NAB Rising Star nominee for the year. He looked sharp on debut against the Bulldogs, finishing with 20 disposals, seven marks and 76 points. Expect a decent price rise early.

Essendon AFL Drea	Position	Duine	Comos	TOG%	Dio Der Min	Aue	1
Player	Position	Price	Games		Pts Per Min	Ave.	
Brent Stanton	Mid	\$413,200	1	83%	1.39	138	138
Jobe Watson	Mid	\$394,100	1	82%	1.38	135	135
David Hille	Ruck	\$346,200	1	88%	1.13	119	119
Leroy Jetta	Fwd/Mid	\$305,800	1	83%	1.06	105	105
Heath Hocking	Mid	\$306,200	1	77%	1.13	104	104
Patrick Ryder	Ruck	\$356,100	1	93%	0.92	103	103
David Zaharakis	Fwd/Mid	\$295,500	1	86%	1.00	103	103
Mark McVeigh	Mid	\$256,300	1	76%	0.96	87	87
Dustin Fletcher	Def	\$292,200	1	95%	0.75	86	86
Kyle Hardingham	Fwd	\$205,600	1	93%	0.68	76	76
Dyson Heppell	Def/Mid	\$132,500	1	92%	0.69	76	76
Jake Melksham	Mid	\$246,800	1	76%	0.82	75	75
Angus Monfries	Fwd	\$292,400	1	88%	0.69	72	72
Ben Howlett	Mid	\$327,800	1	53%	1.14	72	72
Stewart Crameri	Mid	\$166,700	1	82%	0.68	67	67
Cale Hooker	Def	\$217,800	1	98%	0.56	66	66
Courtenay Dempsey	Def	\$300,000	1	94%	0.56	63	63
Jason Winderlich	Mid	\$364,300	1	85%	0.59	60	60
Michael Hurley	Def/Fwd	\$264,900	1	89%	0.51	55	55
David Myers	Def	\$269,400	1	94%	0.47	53	53
Sam Lonergan	Mid	\$259,300	1	76%	0.49	45	45
Nathan Lovett-Murray	Def	\$375,800	1	23%	1.44	39	39

twitter

FantasyFreako



FREMANTLE



NICK LOWER

If you're one of the 73% of teams that don't have Lower in your side, then you have to bring him in. The Dockers have once again provided us with a cash cow gem, as he scored the second-most points of any Docker behind big Sandilands last week against the Lions.



RHYS PALMER

It's pretty obvious that Mark Harvey isn't a Dream Teamer. He subbed off Palmer at the 18 minute mark of the third quarter, after he had already racked up 10 disposals in that term. He subsequently finished with only 55 points for the match which is very disappointing.

Fremantle AFL Drea	am Team Points						
Player	Position	Price	Games	TOG%	Pts Per Min	Ave.	1
Aaron Sandilands	Ruck	\$406,500	1	85%	1.04	114	114
Nick Lower	Def	\$92,500	1	90%	0.84	98	98
Chris Mayne	Fwd	\$262,300	1	89%	0.83	96	96
Nathan Fyfe	Fwd/Mid	\$282,900	1	82%	0.89	95	95
David Mundy	Mid	\$370,200	1	84%	0.80	87	87
Matthew Pavlich	Fwd/Mid	\$380,700	1	83%	0.80	86	86
Greg Broughton	Def	\$371,000	1	90%	0.68	79	79
Nick Suban	Def	\$248,900	1	84%	0.68	74	74
Adam McPhee	Def/Mid	\$277,400	1	91%	0.58	69	69
Stephen Hill	Mid	\$277,000	1	88%	0.58	66	66
Paul Duffield	Def	\$363,900	1	93%	0.46	56	56
Antoni Grover	Def	\$211,800	1	93%	0.46	56	56
Michael Walters	Fwd	\$191,900	1	91%	0.47	56	56
Rhys Palmer	Mid	\$309,500	1	50%	0.85	55	55
Hayden Ballantyne	Fwd	\$289,400	1	82%	0.48	51	51
Luke McPharlin	Def/Fwd	\$252,200	1	95%	0.38	47	47
Jayden Pitt	Fwd	\$92,500	1	74%	0.49	47	47
Jay van Berlo	Mid	\$183,600	1	75%	0.41	40	40
Kepler Bradley	Def/Ruck	\$326,300	1	83%	0.34	37	37
Dylan Roberton	Def	\$258,200	1	32%	0.88	36	36
Ryan Crowley	Mid	\$264,200	1	86%	0.20	22	22
Michael Johnson	Fwd/Def	\$309,500	1	84%	0.19	21	21

twitter

FantasyFreako



@FantasyFreako - The Pav smashed the Cats when these sides last played at Patersons Stadium in Round 3 last season, finishing with 26 disposals, five goals and 126 points.



GEELONG CATS

////

JOEL SELWOOD

Selwood was on track for a huge game last week against the Saints, until he was poleaxed by Ray. He's all but guaranteed to have an early price drop after scoring 27 points, but he shouldn't be traded out. A decision on whether he plays this round will be made later this week.



PAUL CHAPMAN

If you stuck by Chapman despite his no show in Round 1, you should be rewarded this week with his return. He racked up a massive 146 points when these sides last met at Patersons Stadium in Round 3 last season, and considering he's due to play his 200th game, another huge score is on the cards.

Geelong Cats AFL Dream Team Points

Player	Position	Price	Games	TOG%	Pts Per Min	Ave.	1
Corey Enright	Def	\$381,300	1	88%	1.16	124	124
Harry Taylor	Def	\$295,700	1	92%	1.04	115	115
Jimmy Bartel	Mid	\$437,800	1	93%	1.02	114	114
Joel Corey	Mid	\$389,600	1	93%	0.92	103	103
Matthew Scarlett	Def	\$260,200	1	93%	0.83	93	93
James Kelly	Mid	\$392,200	1	84%	0.88	90	90
David Wojcinski	Def	\$257,900	1	80%	0.89	86	86
Brad Ottens	Ruck	\$274,800	1	83%	0.81	81	81
Andrew Mackie	Def	\$365,000	1	80%	0.82	80	80
Josh Hunt	Def	\$268,100	1	77%	0.86	80	80
Steve Johnson	Fwd	\$393,000	1	91%	0.70	77	77
Mitchell Duncan	Fwd/Mid	\$278,200	1	81%	0.77	75	75
Mathew Stokes	Fwd	\$319,200	1	96%	0.54	63	63
Tom Lonergan	Def	\$224,000	1	90%	0.58	63	63
Taylor Hunt	Def	\$220,500	1	89%	0.58	63	63
Travis Varcoe	Fwd	\$311,900	1	83%	0.60	61	61
Cameron Mooney	Fwd	\$293,700	1	97%	0.46	54	54
Darren Milburn	Def	\$382,900	1	58%	0.63	44	44
Tom Hawkins	Fwd	\$295,900	1	75%	0.45	41	41
Cameron Guthrie	Def	\$92,500	1	74%	0.43	39	39
Daniel Menzel	Fwd/Def	\$203,500	1	92%	0.34	38	38
Joel Selwood	Mid	\$443,700	1	17%	1.29	27	27

twitter

FantasyFreako

 \mathcal{Q}



@FantasyFreako - Joel Corey, the forgotten man of the Geelong midfield, was one of three Cats to crack the ton last week. He's reasonably priced at \$389,600.



HAWTHORN



CAMERON BRUCE

It was a poor debut for his new club last week, with Bruce finishing with only 14 disposals, three marks and 58 points. He looks like being played as a tagger in the defensive half this season, which could see his scores suffer severely. Give him a few chances before you trade him.



LUKE HODGE

Despite missing Round 1, over 25,000 teams still committed to Hodge. He played in a practice match last week for Box Hill in the VFL and came through unscathed. He's expected to face the Demons this week, but don't expect too much from him though, as he's coming off a very limited pre-season.

Hawthorn AFL Drea	nm Team Points						
Player	Position	Price	Games	TOG%	Pts Per Min	Ave.	1
Sam Mitchell	Mid	\$416,700	1	93%	1.07	123	123
Clinton Young	Mid	\$270,700	1	77%	1.15	109	109
Cyril Rioli	Fwd	\$357,300	1	83%	0.97	100	100
Shaun Burgoyne	Mid	\$369,900	1	70%	1.02	89	89
Rick Ladson	Def/Mid	\$262,700	1	84%	0.85	88	88
Brad Sewell	Mid	\$341,000	1	62%	1.09	84	84
Liam Shiels	Mid	\$221,500	1	77%	0.79	75	75
Lance Franklin	Fwd	\$412,800	1	98%	0.60	72	72
Shane Savage	Mid	\$97,600	1	81%	0.70	70	70
Ben Stratton	Def	\$246,300	1	100%	0.54	67	67
Chance Bateman	Mid	\$268,500	1	84%	0.64	67	67
Josh Gibson	Def	\$225,400	1	100%	0.52	64	64
Jarryd Roughead	Fwd	\$288,800	1	98%	0.49	60	60
Cameron Bruce	Def	\$375,300	1	97%	0.48	58	58
Grant Birchall	Def	\$321,300	1	78%	0.60	58	58
Matt Suckling	Def	\$212,600	1	80%	0.56	55	55
David Hale	Fwd/Ruck	\$184,800	1	73%	0.58	53	53
Michael Osborne	Fwd/Mid	\$242,400	1	85%	0.50	52	52
Jordan Lewis	Mid	\$362,600	1	94%	0.44	51	51
Brent Renouf	Ruck	\$267,200	1	81%	0.48	48	48
Stephen Gilham	Def	\$205,700	1	85%	0.32	34	34
Brendan Whitecross	Def	\$241,400	1	25%	0.87	27	27

twitter

FantasyFreako





@FantasyFreako - Sam Mitchell has averaged 102 points per match at the MCG since 2008, scoring at least 90 points in all but four of his 20 games in that time.



MELBOURNE



LUKE TAPSCOTT

Tapscott really stood out against the Swans last week on debut, finishing with 19 disposals, seven marks and 80 points. He is a solid unit for such a young player, which should hold him in good stead against the bigger bodied players at AFL level.



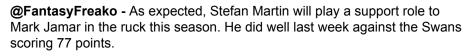
RICKY PETTERD

Petterd was filthy to be named substitute last week against Sydney. He made an immediate impact as soon as he came on in the last quarter, collecting six disposals, four marks and 34 points from 29 minutes game time. Expect him to start his week.

Melbourne AFL Dr	ream Team Points	////					
Player	Position	Price	Games	TOG%	Pts Per Min	Ave.	1
Brent Moloney	Mid	\$338,000	1	85%	1.02	105	105
Jack Grimes	Def	\$340,200	1	95%	0.90	104	104
Colin Sylvia	Fwd/Mid	\$399,500	1	85%	0.88	91	91
Jack Trengove	Mid	\$316,100	1	83%	0.80	81	81
Nathan Jones	Mid	\$277,500	1	84%	0.78	80	80
Luke Tapscott	Fwd	\$97,600	1	79%	0.84	80	80
Mark Jamar	Ruck	\$303,300	1	83%	0.77	78	78
Stefan Martin	Def	\$145,300	1	66%	0.96	77	77
Aaron Davey	Mid	\$313,900	1	81%	0.78	76	76
Brad Green	Fwd	\$409,000	1	91%	0.65	72	72
Lynden Dunn	Mid/Fwd	\$330,100	1	85%	0.70	72	72
Jack Watts	Fwd	\$224,500	1	83%	0.65	66	66
Colin Garland	Def	\$247,700	1	98%	0.51	61	61
Joel Macdonald	Def	\$296,600	1	86%	0.59	61	61
Jamie Bennell	Fwd/Mid	\$210,700	1	82%	0.62	61	61
Liam Jurrah	Fwd	\$263,200	1	91%	0.52	57	57
Rohan Bail	Mid	\$295,300	1	84%	0.55	56	56
Jared Rivers	Def	\$249,200	1	96%	0.41	47	47
Neville Jetta	Mid	\$249,200	1	80%	0.48	47	47
Clint Bartram	Def	\$240,700	1	94%	0.39	45	45
Addam Maric	Fwd	\$174,400	1	64%	0.55	42	42
Ricky Petterd	Fwd/Mid	\$286,500	1	24%	1.17	34	34

twitter

FantasyFreako





NORTH MELBOURNE



CAMERON PEDERSEN

What a baptism of fire for Pedersen. With Goldstein a late withdrawal last week against the Eagles, he battled manfully in the ruck against Dean Cox. He was one of the Kangaroos best on the day with 20 disposals, five marks, 14 hitouts and 97 points.



ROBBIE TARRANT

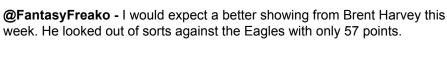
Hasn't there been a transformation in Tarrant over the summer. He looked very composed in defence last week against West Coast and racked up 106 points – the best behind Swallow. At his price he's guaranteed to make you money.

Nth Melbourne AFL Dream Team Points ////

Player	Position	Price	Games	TOG%	Pts Per Min	Ave.	1
Andrew Swallow	Mid	\$409,000	1	82%	1.10	114	114
Robbie Tarrant	Def	\$122,500	1	100%	0.83	106	106
Brady Rawlings	Def	\$384,300	1	98%	0.84	104	104
Cameron Pedersen	Def	\$98,400	1	87%	0.88	97	97
Leigh Adams	Mid	\$338,600	1	83%	0.91	96	96
Liam Anthony	Mid	\$355,600	1	71%	0.97	87	87
Scott McMahon	Def	\$260,900	1	95%	0.69	84	84
Daniel Wells	Mid	\$342,000	1	78%	0.78	77	77
Lachlan Hansen	Fwd	\$287,700	1	78%	0.72	71	71
Scott D. Thompson	Def	\$260,100	1	100%	0.54	69	69
Aaron Edwards	Fwd	\$289,800	1	98%	0.54	67	67
Sam Wright	Fwd	\$248,700	1	84%	0.63	67	67
Lindsay Thomas	Fwd	\$249,900	1	93%	0.56	66	66
Michael Firrito	Def	\$282,900	1	100%	0.49	62	62
Cameron Richardson	Fwd	\$97,600	1	81%	0.59	61	61
Cruize Garlett	Mid	\$260,100	1	69%	0.67	59	59
Brent Harvey	Fwd/Mid	\$393,400	1	91%	0.50	57	57
Jack Ziebell	Mid	\$276,700	1	72%	0.52	47	47
Shaun Atley	Mid	\$96,500	1	76%	0.41	40	40
Ben Cunnington	Mid	\$227,500	1	68%	0.45	39	39
Ben McKinley	Fwd	\$264,100	1	72%	0.36	33	33
Ben Warren	Fwd	\$261,400	1	28%	0.33	12	12

twitter

FantasyFreako



PORT ADELAIDE



JARRAD IRONS

I liked the look of Irons last week. He was very lively on debut with 13 disposals, three marks, two goals and 71 points. It's obvious that Matthew Primus has a rebuilding plan in action, which should see the youngster get plenty more opportunities.



JACKSON TRENGOVE

Although his pre-season scores were promising, selecting Trengove may not have been a wise choice. He looks like being used as a key defender this season, which doesn't do his scoring potential any good. He could only manage 11 disposals and 29 points last week against the Magpies.

Port Adelaide AFL Dream Team Points ////

Player	Position	Price	Games	TOG%	Pts Per Min	Ave.	1
Matt Thomas	Mid	\$304,400	1	78%	1.26	126	126
Kane Cornes	Mid	\$418,300	1	94%	0.79	96	96
Robbie Gray	Fwd	\$282,400	1	72%	0.94	87	87
Domenic Cassisi	Mid	\$371,100	1	77%	0.82	81	81
Dean Brogan	Ruck	\$313,300	1	86%	0.70	78	78
Steven Salopek	Mid	\$297,900	1	82%	0.73	77	77
Travis Boak	Mid	\$394,100	1	80%	0.74	76	76
Paul Stewart	Def	\$258,100	1	81%	0.70	74	74
Jarrad Irons	Mid	\$80,400	1	82%	0.67	71	71
Justin Westhoff	Fwd	\$302,300	1	93%	0.57	68	68
Troy Chaplin	Def	\$307,900	1	97%	0.54	67	67
Danyle Pearce	Mid	\$320,700	1	94%	0.55	66	66
Cameron O'Shea	Def	\$92,500	1	87%	0.56	63	63
Matthew Broadbent	Def/Mid	\$251,400	1	78%	0.60	61	61
Alipate Carlile	Def	\$226,800	1	96%	0.48	59	59
Cameron Hitchcock	Fwd	\$220,800	1	53%	0.82	56	56
Jasper Pittard	Mid	\$97,600	1	88%	0.46	52	52
Tom Logan	Mid	\$297,600	1	99%	0.30	38	38
David Rodan	Mid	\$295,500	1	75%	0.34	33	33
Jackson Trengove	Def/Ruck	\$219,200	1	91%	0.25	29	29
Daniel Stewart	Fwd	\$195,900	1	95%	0.22	27	27
Jay Schulz	Fwd	\$268,600	1	36%	0.28	13	13

twitter

FantasyFreako





@FantasyFreako - As promised, Port Adelaide provided us with three debutants last week against Collingwood. Keep them coming Matty!



RICHMOND



The sight of Connors starting as a substitute last week would have been gut-wrenching for the 10,680 coaches that had him in their side. After scoring 21 points, he needs to average a whopping 128 points per game over the next two weeks to hold his price, so a decent price drop will be on the cards.



TRENT COTCHIN

You would have been feeling a little nervous when Cotchin had only one disposal to his name at quarter time. But he came out after that and got the Tigers back in the game, finishing with a solid 91 points – the fourth-most of any Tiger. He looks set for a huge year!

Richmond AFL Dream Team Points ////							
Player	Position	Price	Games	TOG%	Pts Per Min	Ave.	1
Jack Riewoldt	Fwd	\$347,500	1	100%	0.87	106	106
Angus Graham	Ruck	\$279,900	1	83%	0.95	95	95
Daniel Jackson	Mid	\$358,000	1	75%	1.04	95	95
Trent Cotchin	Mid	\$307,800	1	83%	0.91	91	91
Chris Newman	Def	\$340,500	1	93%	0.78	88	88
Bachar Houli	Mid	\$255,100	1	77%	0.82	76	76
Brett Deledio	Def/Mid	\$371,300	1	94%	0.65	74	74
Shaun Grigg	Mid	\$346,700	1	82%	0.69	68	68
Shane Edwards	Fwd/Mid	\$289,400	1	83%	0.62	62	62
Reece Conca	Mid	\$140,500	1	82%	0.62	61	61
Alex Rance	Def	\$215,100	1	100%	0.49	60	60
Matt White	Mid	\$243,500	1	93%	0.53	60	60
Dustin Martin	Mid	\$296,800	1	78%	0.63	59	59
Robin Nahas	Fwd	\$264,300	1	80%	0.53	51	51
Mitch Morton	Fwd/Mid	\$315,300	1	100%	0.40	49	49
Tyrone Vickery	Ruck	\$172,000	1	83%	0.48	48	48
Jake Batchelor	Def	\$92,500	1	84%	0.38	39	39
David Astbury	Def/Fwd	\$197,400	1	85%	0.36	37	37
Luke McGuane	Def	\$194,900	1	95%	0.31	36	36
Bradley Helbig	Mid	\$92,500	1	81%	0.32	31	31
Nathan Foley	Mid	\$235,900	1	47%	0.42	24	24
Daniel Connors	Def	\$383,500	1	33%	0.53	21	21

twitter

FantasyFreako





@FantasyFreako - I know its wishful thinking, but how good would it be if Damian Hardwick threw Brett Deledio into the midfield? These coaches can be so stubborn!



ST KILDA



NICK DAL SANTO

Dal Santo was the most productive Dream Teamer last week against the Cats, finishing with 30 disposals and 112 points. He should back it up with another decent score this week against the Tigers.



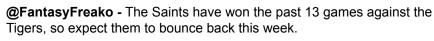
JAMIE CRIPPS

Don't be surprised if Cripps debuts this week for the Saints. They were criticised for not playing youth against Geelong and Lyon is likely to make a host of changes. The youngster was impressive in his last NAB Challenge clash with 14 disposals, five marks and 67 points.

St Kilda AFL Drean	n Team Points						
Player	Position	Price	Games	TOG%	Pts Per Min	Ave.	1
Nick Dal Santo	Mid	\$427,700	1	82%	1.13	112	112
Lenny Hayes	Mid	\$448,500	1	79%	1.11	107	107
Jason Gram	Def/Mid	\$349,700	1	61%	1.43	106	106
Leigh Montagna	Mid	\$465,100	1	86%	0.95	99	99
Brendon Goddard	Def/Mid	\$471,000	1	90%	0.88	96	96
Sam Gilbert	Def/Fwd	\$387,100	1	94%	0.69	79	79
Nick Riewoldt	Fwd	\$391,900	1	96%	0.67	78	78
Ben McEvoy	Ruck	\$243,700	1	87%	0.74	78	78
Raphael Clarke	Def	\$267,300	1	72%	0.83	72	72
James Gwilt	Def	\$300,100	1	98%	0.57	67	67
Jason Blake	Def	\$293,300	1	89%	0.62	67	67
Clinton Jones	Mid	\$353,600	1	94%	0.58	66	66
David Armitage	Mid	\$294,800	1	74%	0.73	65	65
Sam Fisher	Def	\$353,800	1	100%	0.50	61	61
Farren Ray	Mid	\$344,500	1	83%	0.56	56	56
Andrew McQualter	Fwd	\$271,700	1	61%	0.65	48	48
Ryan Gamble	Fwd	\$157,800	1	82%	0.45	45	45
Brett Peake	Mid	\$303,400	1	28%	1.26	43	43
Zac Dawson	Def	\$180,600	1	94%	0.33	38	38
Sean Dempster	Def	\$255,000	1	84%	0.36	37	37
Steven Baker	Def	\$294,500	1	80%	0.37	36	36
Stephen Milne	Fwd	\$302,200	1	91%	0.28	31	31

twitter

FantasyFreako





SYDNEY SWANS



RHYCE SHAW

With no Malceski or Kennelly, one would have expected more than 21 points from Shaw last week. John Longmire had him tagging Davey the entire game, and if he continues in this defensive role, I wouldn't hesitate in trading him out.



RYAN O'KEEFE

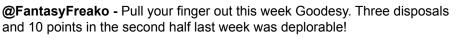
After showing very little during the pre-season, O'Keefe was a standout against Melbourne last week, racking up a game-high 119 points. He started last year off in blazing fashion also, but he fell away as the year went on. At his price though he looks really good value.

Sydney Swans AFL Dream Team Points ////

Player	Position	Price	Games	TOG%	Pts Per Min	Ave.	1
Ryan O'Keefe	Fwd/Mid	\$358,500	1	91%	1.08	119	119
Jarrad McVeigh	Mid	\$339,600	1	88%	0.89	94	94
Kieren Jack	Mid	\$376,000	1	78%	0.94	88	88
Jude Bolton	Mid	\$367,300	1	82%	0.87	86	86
Ben McGlynn	Fwd/Mid	\$356,200	1	97%	0.70	82	82
Heath Grundy	Def/Fwd	\$324,100	1	93%	0.68	77	77
Adam Goodes	Fwd/Mid	\$393,200	1	98%	0.64	76	76
Daniel Hannebery	Mid	\$334,400	1	74%	0.83	75	75
Lewis Jetta	Mid	\$225,200	1	92%	0.67	74	74
Shane Mumford	Ruck	\$332,000	1	75%	0.75	68	68
Nick Smith	Def	\$198,100	1	93%	0.59	67	67
Josh P. Kennedy	Mid	\$306,200	1	79%	0.66	63	63
Sam B. Reid	Def	\$209,300	1	74%	0.70	62	62
Martin Mattner	Def	\$273,500	1	96%	0.47	54	54
Ted Richards	Def	\$247,800	1	96%	0.46	53	53
Paul Bevan	Def	\$284,600	1	86%	0.47	49	49
Andrejs Everitt	Def	\$281,700	1	93%	0.42	47	47
Jesse White	Fwd	\$176,600	1	77%	0.48	45	45
Byron Sumner	Fwd	\$97,600	1	79%	0.45	43	43
Gary Rohan	Fwd/Mid	\$217,800	1	69%	0.43	36	36
Mark Seaby	Ruck	\$218,600	1	17%	1.20	24	24
Rhyce Shaw	Def	\$288,100	1	79%	0.22	21	21

twitter

FantasyFreako





WEST COAST EAGLES

////



MARK LECRAS

When LeCras went down midway through the third quarter last week against North Melbourne, it looked like he was shot. He clutched his groin immediately, and will now be sidelined for up to 10 weeks. He must be replaced this week.



ANDREW GAFF

Gaff can thank Naitanui for his AFL debut last week, as he was a late inclusion into the side after his withdrawal. He was all class, finishing with 14 disposals and 53 points. Expect him to get better as the year goes on.

West Coast AFL Dream Team Points

Player	Position	Price	Games	TOG%	Pts Per Min	Ave.	1
Dean Cox	Ruck	\$351,800	1	84%	1.33	142	142
Andrew Embley	Mid	\$383,700	1	90%	1.01	115	115
Matt Priddis	Mid	\$388,400	1	87%	0.96	107	107
Quinten Lynch	Fwd	\$282,700	1	96%	0.77	94	94
Brad Ebert	Mid	\$338,800	1	90%	0.81	92	92
Beau Waters	Def	\$363,500	1	94%	0.75	89	89
Mark Nicoski	Def	\$191,000	1	86%	0.80	87	87
Josh J. Kennedy	Fwd	\$294,300	1	90%	0.62	71	71
Matt Rosa	Mid	\$339,300	1	92%	0.58	68	68
Jack Darling	Fwd	\$92,500	1	83%	0.60	64	64
Luke Shuey	Mid	\$280,300	1	79%	0.64	64	64
Ashton Hams	Def	\$254,100	1	85%	0.53	57	57
Mark LeCras	Fwd	\$315,800	1	54%	0.82	56	56
Scott Selwood	Mid	\$291,100	1	86%	0.50	55	55
Brad Sheppard	Def/Mid	\$237,600	1	89%	0.47	53	53
Shannon Hurn	Def	\$276,300	1	87%	0.48	53	53
Andrew Gaff	Mid	\$148,500	1	61%	0.68	53	53
Will Schofield	Def	\$185,800	1	94%	0.38	46	46
Adam Selwood	Mid	\$382,300	1	93%	0.36	42	42
Mitchell W. Brown	Def	\$212,700	1	89%	0.17	19	19
Darren Glass	Def	\$168,200	1	91%	0.13	15	15
Chris Masten	Mid	\$234,500	1	5%	2.00	12	12

twitter

FantasyFreako



@FantasyFreako - It's been a long time since Dean Cox cracked the 140 point mark, in fact you have to go back to Round 2, 2008. Well played Coxy!

WESTERN BULLDOGS



MATTHEW BOYD

Boyd wasn't the only Bulldog that was down last week, with no midfielder winning more than 25 disposals for the match. He finished with 24 disposals and 85 points – which was 38 points down on his season average at Etihad Stadium from 2010. Expect a better output this week against Brisbane.



BARRY HALL

At his price, Hall isn't the forward you should have in your side. He's way over the odds this year, and after a score of only 24 points last week against the Bombers, you can expect a decent price drop early on.

W Bulldogs AFL Dream Team Points ////							
Player	Position	Price	Games	TOG%	Pts Per Min	Ave.	1
Ben Hudson	Ruck	\$295,600	1	81%	0.95	92	92
Callan Ward	Mid	\$228,000	1	87%	0.88	91	91
Matthew Boyd	Mid	\$478,200	1	87%	0.82	85	85
Daniel Cross	Mid	\$428,900	1	92%	0.75	83	83
Robert Murphy	Fwd/Def	\$323,000	1	85%	0.80	82	82
Shaun Higgins	Fwd/Mid	\$341,000	1	88%	0.72	76	76
Adam Cooney	Mid	\$379,600	1	85%	0.75	76	76
Ryan Griffen	Mid	\$379,300	1	77%	0.82	75	75
Tom Liberatore	Mid	\$92,500	1	77%	0.78	72	72
Daniel Giansiracusa	Fwd	\$387,100	1	83%	0.68	68	68
Jarrad Grant	Fwd	\$310,200	1	88%	0.58	61	61
Josh Hill	Fwd	\$291,400	1	89%	0.56	60	60
Liam Picken	Mid	\$256,500	1	90%	0.48	52	52
Tom Williams	Def	\$196,000	1	88%	0.49	51	51
Easton Wood	Def	\$198,900	1	76%	0.56	51	51
Brennan Stack	Fwd	\$186,900	1	79%	0.51	48	48
Lukas Markovic	Def/Fwd	\$97,600	1	88%	0.33	35	35
Dale Morris	Def	\$215,500	1	98%	0.29	34	34
Liam Jones	Fwd	\$220,900	1	82%	0.31	30	30
Nathan Djerrkura	Mid	\$166,100	1	57%	0.41	28	28
Barry Hall	Fwd	\$308,100	1	94%	0.21	24	24
Justin Sherman	Mid	\$277,700	1	33%	0.50	20	20

twitter

FantasyFreako



@FantasyFreako - Although little Libba was impressive on debut last week against the Bombers, I can see Rocket Eade making wholesale changes after that belting. With Mitch Wallis likely to debut, let's hope he survives.

